SUNSCL REGISLATURE SUNSCL REVIEW OFFICE OF PROGRAM POLICY ANALYSIS & GOVERNMENT ACCOUNTABILITY



WATER MANAGEMENT DISTRICTS OVERVIEW

APRIL 2007 Report No. S07-06

Agency Responsibilities

Florida's water management districts manage and protect the state's water resources and related natural systems. The districts are responsible for water supply, water quality, flood protection, and natural systems.

Agency Organization

The state is divided into five water management districts along natural hydrological boundaries (see Exhibit 1 on page 2 for a map of the districts). The Department of Environmental Protection has general supervisory authority over the districts, providing policy guidance and coordinating state water resources planning. The department has delegated the administration of many water resources programs to the districts.

The Governor appoints a governing board to each district and its members are subject to confirmation by the Florida Senate. In addition to overseeing district operations, the boards are authorized by the Florida Constitution and by statute to levy ad valorem property taxes to fund their operations. District governance structures, priorities, and financial resources vary among the districts.

The districts' activities are organized among six major programs.

- District Management and Administration includes executive direction, ombudsman services, budgeting, inspector general, and governing board support.
- Outreach includes environmental and water conservation education; governmental affairs; and public relations activities, such as public service announcements.
- Regulation includes water use permitting; water well permitting and contractor licensing; environmental resource and surface water

- management permitting; and permit administration and enforcement.
- Water Resources Planning and Monitoring includes water management planning (e.g., water supply planning and protecting water resources); research, data collection, analysis, and monitoring of hydrologic and meteorological data; and technical assistance.
- Acquisition, Restoration and Public Works includes developing and constructing capital projects; land acquisition; and restoring lands and water bodies.
- Operation and Maintenance of Lands and Works includes operating and maintaining facilities, flood control and water supply structures, lands, and other works.

Resources

Exhibit 2 presents resource information for the five water management districts. For Fiscal Year 2006-07, total funding for the districts was \$2.3 billion and staffing included 3,340 full-time equivalent positions. Districts' budgets are subject to approval by the Governor. As specified by the Florida Constitution, four districts are limited to a maximum property tax rate of 1.00 mill, which is \$1 for every \$1,000 of taxable property value; the Northwest Florida Water Management District is limited to 0.05 mill. For more details on the resources for each water management district, see Exhibit 3.

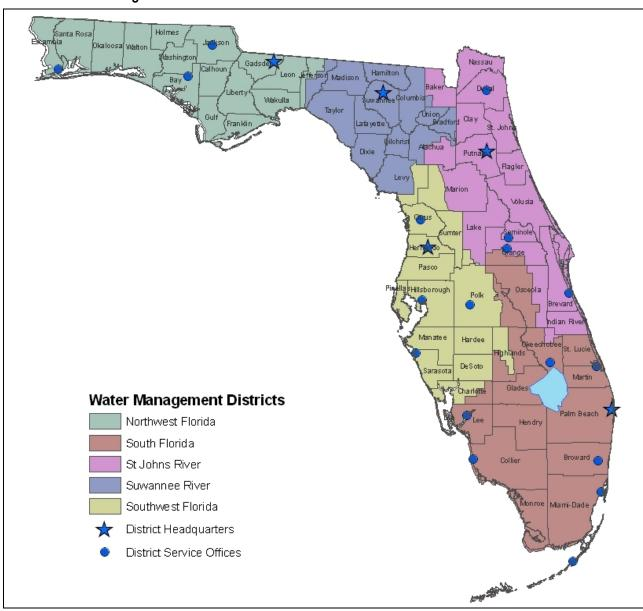
Exhibit 2
Revenues and Staffing for the Water Management Districts¹

| District | FY 2004-05 | FY 2005-06 | FY 2006-07 |
|-------------------|-----------------|-----------------|-----------------|
| Northwest Florida | \$27,007,816 | \$108,799,582 | \$125,859,464 |
| Suwannee River | 20,612,823 | 70,746,883 | 80,591,645 |
| St. Johns River | 165,074,573 | 145,418,116 | 353,144,417 |
| Southwest Florida | 240,450,206 | 275,849,627 | 364,489,009 |
| South Florida | 699,995,978 | 1,127,016,382 | 1,365,862,587 |
| TOTAL | \$1,153,141,396 | \$1,727,830,590 | \$2,289,947,122 |
| FTE | 3,324 | 3,324 | 3,340 |
| OPS | 108 | 90 | 103 |
| | | | |

¹Fiscal Year 2004-05 are actual amounts; Fiscal Year 2005-06 are budgeted amounts for Northwest Florida, Suwannee River, and South Florida and actual amounts for St. Johns River and Southwest Florida; Fiscal Year 2006-07 are budgeted amounts.

Source: Water Management Districts.

Exhibit 1 Florida's Water Management Districts



Source: OPPAGA, April 2007.

Exhibit 3
Water Management District Budgeted Resources by Program for Fiscal Year 2006-07
Northwest Florida Water Management District

| | | Dedicated Revenues | | | | | | |
|--|--|--------------------|----------------------|---------------------|--------------------|----------------------|------------------|------------------|
| Programs | Non-dedicated Revenues ¹ | Federal Funds | State Trust Funds | General Revenues | Other ² | Total Revenues | FTE Positions | OPS Positions |
| Water Resources, | Φ7 04 0 700 | 40 570 045 | 00 470 444 | • | 0044.040 | # 40.044.400 | 4-7 | - |
| Planning and Monitoring | \$7,213,783 | \$3,579,345 | \$2,179,414 | 0 | \$341,948 | \$13,314,490 | 17 | |
| Acquisition, Restoration, and Public Works | 11,180,410 | 251,000 | 60,217,458 | 0 | 12,741,360 | 84,390,228 | 5 | 6 |
| Operation and Maintenance | | | | | | | | |
| of Lands and Works | 0 | 0 | 6,035,855 | 0 | 5,695,567 | 11,731,422 | 7 | 3 |
| Regulation | 375,115 | 0 | 300,000 | \$2,740,000 | 519,500 | 3,934,615 | 18 | 19 |
| Outreach | 116,237 | 0 | 95,434 | 0 | 0 | 211,671 | 2 | 1 |
| Management and | | | | | | | | |
| Administration | 12,277,038 | 0 | 0 | 0 | 0 | 12,277,038 | 12 | 7 |
| District Subtotal | \$31,162,583 | \$3,830,345 | \$68,828,161 | \$2,740,000 | \$19,298,375 | <i>\$125,859,464</i> | 61 | 43 |

Source: Northwest Florida Water Management District Report to the Sunset Legislative Committee, November 2006.

Suwannee River Water Management District

| | | | Dedicated | Revenues | | | | |
|---------------------------|--|--------------------|----------------------|---------------------|--------------------|----------------|------------------|------------------|
| Programs | Non-dedicated Revenues ¹ | Federal Funds | State Trust Funds | General Revenues | Other ² | Total Revenues | FTE Positions | OPS Positions |
| Water Resources, | | | | | - | | | |
| Planning and Monitoring | 0 | \$1,784,620 | \$2,161,310 | 0 | \$3,012,661 | \$6,958,591 | 10 | 1 |
| Acquisition, Restoration, | | | | | | | | |
| and Public Works | \$200,259 | 3,303,722 | 29,922,706 | 0 | 14,712,428 | 48,139,115 | 11 | 1 |
| Operation and Maintenance | | | | | | | | |
| of lands and Works | 162,000 | 710,638 | 9,519,966 | 0 | 5,840,000 | 16,232,604 | 9 | 0 |
| Regulation | 531,651 | 0 | 453,000 | 0 | 872,180 | 1,856,831 | 18 | 2 |
| Outreach | 91,000 | 0 | 0 | 0 | 274,624 | 365,624 | 1 | 0 |
| Management and | | | | | | | | |
| Administration | 7,038,880 | 0 | 0 | 0 | 0 | 7,038,880 | 19 | 0 |
| District Subtotal | \$8,023,790 | <i>\$5,798,980</i> | \$42,056,982 | 0 | \$24,711,893 | \$80,591,645 | 68 | 4 |

Source: Suwannee River Water Management District Report to the Sunset Legislative Committee, December 2006.

St. Johns River Water Management District

| | | | Dedicated F | | | | | |
|--|--|------------------|----------------------|---------------------|--------------------|----------------|------------------|------------------|
| Programs | Non-dedicated Revenues ¹ | Federal Funds | State Trust Funds | General Revenues | Other ² | Total Revenues | FTE Positions | OPS Positions |
| Water Resources, Planning and Monitoring | \$17,780,672 | \$305,510 | \$200,000 | 0 | \$140,000 | \$18,426,182 | 96.90 | 0 |
| Acquisition, Restoration, and Public Works | 92,202,086 | 7,474,663 | 145,558,448 | \$4,395,717 | 4,506,650 | 254,137,564 | 145.55 | 0 |
| Operation and Maintenance of lands and Works | 10,567,624 | 0 | 7,338,031 | 0 | 195,191 | 18,100,846 | 101.00 | 0 |
| Regulation | 13,563,791 | 0 | 600,000 | 0 | 3,500,000 | 17,663,791 | 180.45 | 0 |
| Outreach | 5,106,370 | 0 | 0 | 0 | 294,300 | 5,400,670 | 27.50 | 0 |
| Management and Administration | 39,111,969 | 1,500 | 11,250 | 0 | 290,645 | 39,415,364 | 139.60 | 0 |
| District Total | \$178,332,512 | \$7,781,673 | \$153,707,729 | \$4,395,717 | \$8,926,786 | \$353,144,417 | 691 | 0 |

Source: St. John's River Water Management District Report to the Sunset Legislative Committee, December 2006.

¹ Non-dedicated revenues include carryover (\$23,952,916), ad valorem (\$5,254,741), state appropriation for operations (\$1,044,926), and miscellaneous revenues (\$910,000).

² Other revenues include carryover, permit and license fees, local revenues, other state revenue, and miscellaneous revenues.

¹ Non-dedicated revenues include carryover (\$2,573,790), ad valorem (\$5,300,000), and miscellaneous revenues (\$150,000).

² Other revenues include carryover, permit and license fees, other state revenue, and miscellaneous revenues.

¹ Non-dedicated revenues include carryover (\$27,481,994), ad valorem (\$142,469,805), and miscellaneous revenues (\$8,380,713).

² Other revenues include permit and license fees, local revenues, Florida Department of Environmental Protection, specific state appropriations, other state revenue, and miscellaneous revenues.

Southwest Florida Water Management District

| | | Dedicated Revenues | | | | | | |
|---|--|--------------------|----------------------|---------------------|---------------------|----------------------|------------------|------------------|
| Programs | Non-dedicated Revenues ¹ | Federal Funds | State Trust Funds | General Revenues | Other ² | Total Revenues | FTE Positions | OPS Positions |
| Water Resources, | ₱₽4 €44 54 € | ¢4 050 000 | ¢0 500 000 | 0 | ФЕ Е 70 ОЕО | #44.000.000 | 105 | 0 |
| Planning and Monitoring Acquisition, Restoration, | \$34,644,516 | \$1,850,000 | \$2,599,960 | 0 | \$5,572,350 | \$44,666,826 | 125 | 9 |
| and Public Works | 157,989,992 | 0 | 56,156,640 | 0 | 576,500 | 214,723,132 | 67 | 5 |
| Operation and Maintenance | | | | | | | | |
| of lands and Works | 14,487,024 | 0 | 9,048,118 | 0 | 1,600,929 | 25,136,071 | 107 | 8 |
| Regulation | 17,859,845 | 0 | 0 | 0 | 3,783,600 | 21,643,445 | 213 | 13 |
| Outreach | \$5,456,768 | 0 | 169,794 | 0 | 0 | 5,626,562 | 20 | 1 |
| Management and | | | | | | | | |
| Administration | 51,737,973 | 0 | 0 | 0 | 955,000 | 52,692,973 | 204 | 20 |
| District Total | <i>\$282,176,118</i> | \$1,850,000 | \$67,974,512 | 0 | <i>\$12,488,379</i> | <i>\$364,489,009</i> | 736 | 56 |

Source: Southwest Florida Water Management District Report to the Sunset Legislative Committee, November 2006.

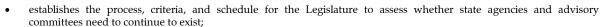
South Florida Water Management District

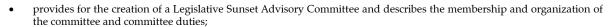
| | | | Dedicated F | | | | | |
|---------------------------|--|---------------------|----------------------|---------------------|----------------------|------------------------|------------------|------------------|
| Programs | Non-dedicated Revenues ¹ | Federal Funds | State Trust Funds | General Revenues | Other ² | Total Revenues | FTE Positions | OPS Positions |
| Water Resources, | | _ | | _ | | | | |
| Planning and Monitoring | \$75,632,884 | 0 | \$17,309,104 | 0 | \$23,875,970 | \$116,817,958 | 335 | 0 |
| Acquisition, Restoration, | | | | | | | | |
| and Public Works | 138,790,707 | \$7,646,250 | 73,505,298 | 0 | 661,463,030 | 881,405,285 | 201 | 0 |
| Operation and Maintenance | | | | | | | | |
| of lands and Works | 164,175,707 | \$10,892,000 | 15,878,100 | 0 | 33,217,399 | 224,163,206 | 659 | 0 |
| Regulation | 18,173,488 | 0 | 0 | 0 | 0 | 18,173,488 | 182 | 0 |
| Outreach | 7,344,020 | 0 | 0 | 0 | 0 | 7,344,020 | 37 | 0 |
| Management and | | | | | | | | |
| Administration | 111,871,200 | 0 | 0 | 0 | 6,087,430 | 117,958,630 | 370 | 0 |
| District Total | <i>\$515,988,006</i> | <i>\$18,538,250</i> | \$106,692,502 | 0 | <i>\$724,643,829</i> | <i>\$1,365,862,587</i> | 1784 | 0 |

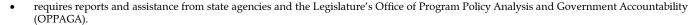
Source: South Florida Water Management District Report to the Sunset Legislative Committee, December 2006.

The Florida Government Accountability Act Sunset Reviews

The 2006 Legislature passed the Florida Government Accountability Act (Ch. 2006-146, Laws of Florida) to create a Sunset review process. The act







Using these reports and other information, the Sunset Advisory Committee is to produce a report that includes recommendations to abolish, continue, or reorganize an agency or advisory committee under review.

Project supervised by Alex Regalado (850/487-9234)

Kara Collins-Gomez, Staff Director

Cover photo by Kent Hutchinson

Gary R. VanLandingham, OPPAGA Director

Office of Program Policy Analysis and Government Accountability

¹ Non-dedicated revenues include carryover (\$32,827,824), ad valorem (\$236,160,294), and miscellaneous revenues (\$13,188,000).

² Other revenues include permit and license fees, local revenues, other state revenue, and miscellaneous revenues.

¹ Non-dedicated revenues include carryover (\$15,898,199), ad valorem (\$479,282,869), permit and license fees (\$5,183,550), federal revenues (\$1,244,490), and miscellaneous revenues (\$14,378,898).

² Other revenues include carryover, dedicated Everglades Forever Act ad valorem (\$73,726,969), permit and license fees, local revenues, agricultural privilege tax, state appropriations, other state revenue, alligator alley tolls, certificate of participation, and miscellaneous revenues.